

FINANCIAL STEERING

WALTER MERTL

MEMBER OF THE BOARD OF MANAGEMENT OF BMW AG, FINANCE

> BMW GROUP

OVERVIEW.

- This presentation provides an overview of how the BMW Group financially steers the business to balance the interest of multiple stakeholders, generate value and deliver compelling returns to shareholders.
- It explains the long range planning process and the approach to integrated project and periodic steering using weighted average cost of capital (WACC) and return on capital employed (ROCE).
- It also outlines the balancing of key KPIs and the holistic ecosystem perspective in managing the business to deliver consistent Group EBT as a basis for dividend returns.
- The structure of the company in key segments, the interplay between them as well as the role of the holding companies and treasury centers in Segment Other Entities are detailed – this includes an explanation of the funding of Financial Services.
- A new comprehensive definition of Net Financial Assets Automotive is introduced and transparently shares the currently reported Net Financial Assets in Segment Automotive and additionally those held by holding companies in Segment Other Entities.
- Net Financial Assets Automotive as of 31.12.2023 totaled €45.5bn versus the reported Net Financial Assets Segment
 Automotive of €17bn.
- It is outlined how Net Financial Assets Automotive will be formally reported from H1 2024.
- The development and the step change in shareholder returns after the full consolidation of BBA are detailed.
 A general outlook for future shareholder returns is provided.

THE INTERESTS OF MULTIPLE STAKEHOLDERS NEED TO BE BALANCED WHEN STEERING THE BMW GROUP.

55-70bn €
Market Cap

95.6bn €
Book Equity

22.6mn
BMW Group
car park (=customers)

88bn ∈

5,300 Dealers

A A A A Credit Rating

2,500 Tier-1 suppliers

155,000 Employees



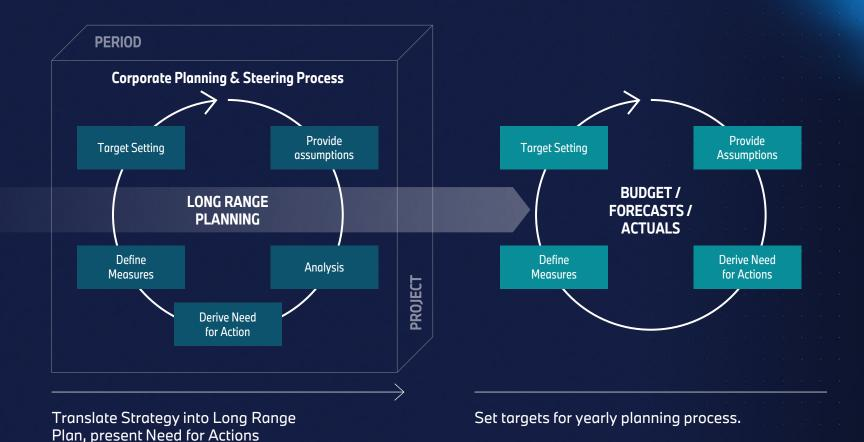
INTERNAL STEERING FOCUSES ON TARGET SETTING AS WELL AS ENSURING THE TARGET ACHIEVEMENT.

and ensure Target Achievement.

BMW GROUP INTERNAL STEERING




Define Strategic Direction for Products, Markets and Structures.



BMW GROUP IS MAINLY DRIVEN BY ITS PRODUCTS & PROJECTS: AN INTEGRATED PROJECT AND PERIOD PLANNING IS THE BASIS FOR FINANCIAL MANAGEMENT.

Focus: Segment Automotive

PERIODICAL LONG-TERM PLANNING



Integrated long-term plan, projects & divisions

RoCE > 18%

EBIT 8-10%

Converting periodical targets to project scenarios



Converting project results to periodical perspectives

PROJECT CONTROLLING & DECISIONS



Project decisions based on cashflow projections

Internal Rate of Return > Cost of Capital

WEIGHTED AVERAGE COST OF CAPITAL (WACC) & ROCE UNDERPIN THE PROJECT & PERIODICAL ASSESSMENT OF THE INDUSTRIAL BUSINESS RESPECTIVELY.



Automotive WACC

ca. 12% (before taxes)

Cost of Equity Auto (CAPM)

14.9% (10.4% after taxes)

Weighting: 79%

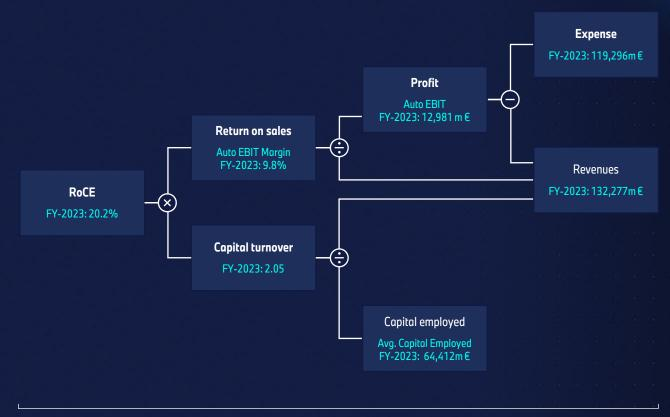
Cost of debt (Auto) (incl. Tax Shield)

3.2%

(2.3% incl. Tax Shield)

Weighting: 21%

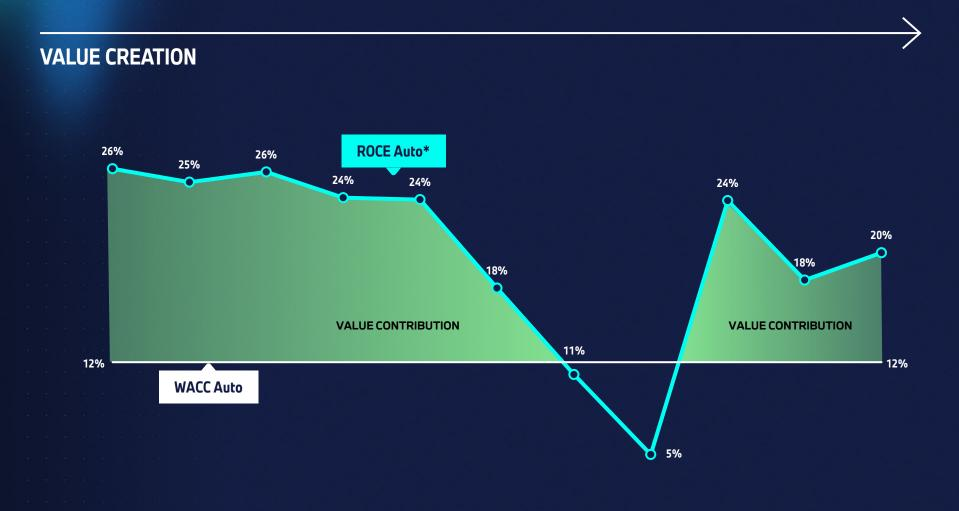
Return on Capital Employed (ROCE) Segment Automotive (+ Motorrad)



PROJECT FOCUS

PERIODICAL FOCUS

CONTRIBUTING VALUE WITH AUTO RETURN ON CAPITAL EMPLOYED (ROCE) CONSISTENTLY EXCEEDING AVERAGE COST OF CAPITAL (WACC).



2018

2019

2020

2021

2022

2023

2013

2014

2015

2016

2017

- Steer the value contribution of the industrial business
- Connecting the periodic and project view demonstrates strength and consistency both of the corporate strategy and of the steering of the business to execute on that strategy

^{*}RoCE definition has changed in 2022. Previous years' figures have been adjusted to new definition.

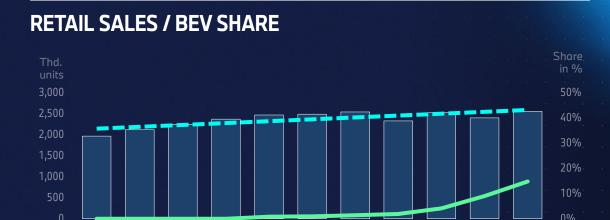
OUR STEERING APPROACH HAS RESULTED IN VOLUME & BEV GROWTH WHILE **MAINTAINING AUTO MARGIN IN TARGET CORRIDOR OF 8-10%.**



SEGMENT AUTO EBIT / MARGIN

in % 12% 10% 12,000 10,000 2% 2.000

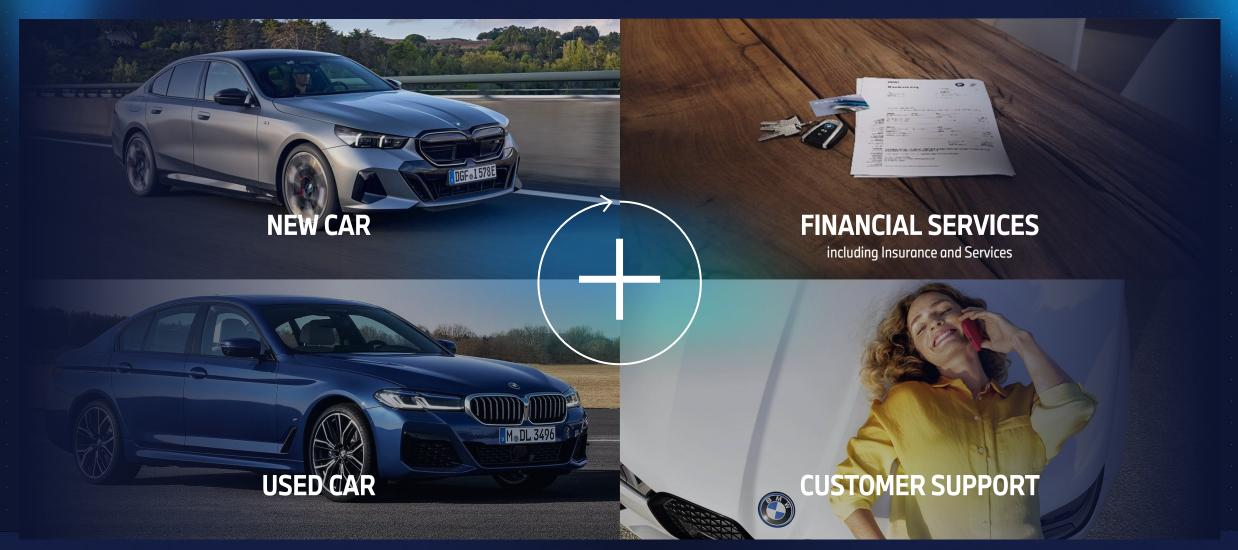
Segment Auto EBIT before negative consolidation effects from BBA full consolidation





CONNECTING THE DOTS:

ECO-SYSTEM: HOLISTIC PERFORMANCE MANAGEMENT OVER VEHICLE LIFECYCLE.



BMW GROUP COMPRISES THREE KEY SEGMENTS WHICH ARE REFLECTED IN THE REPORTING STRUCTURE.



- BMW, MINI and Rolls Royce brands
- Includes all sales companies and plants

- Includes Holding Companies
- Includes the Treasury Center in the USA, Netherlands, Singapore and Beijing

- Credit financing and leasing, dealer support, insurance and banking services
- Includes the multi-brand fleet retail business (Alphabet & Alphera)









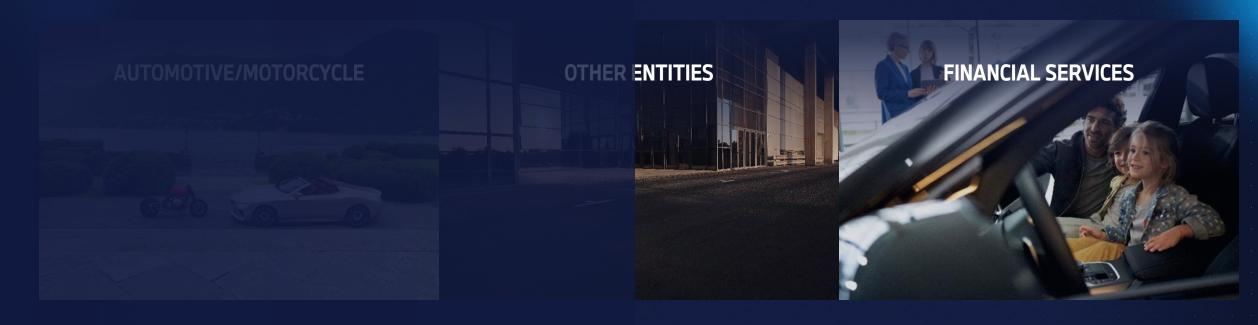
Core Business

Holding Companies

Treasury Centers

Strategic business support

BMW GROUP SEGMENT REPORTING. FOCUS ON FINANCIAL SERVICES AND TREASURY CENTERS.



- BMW, MINI and Rolls Royce brands
- Includes all sales companies and plants

- Includes Holding Companies
- Includes the Treasury Center in the USA,
 Netherlands, Singapore and Beijing

- Credit financing and leasing, dealer support, insurance and banking services
- Includes the multi-brand fleet retail business (Alphabet & Alphera)









Core Business

Holdina Companies

Treasury Centers 🔐





Strategic business support

AUTOMOTIVE LIQUIDITY AND CAPITAL MARKET FINANCING ACTIVITIES CONTRIBUTE TO THE FUNDING NEEDS OF THE FINANCIAL SERVICES BUSINESS.

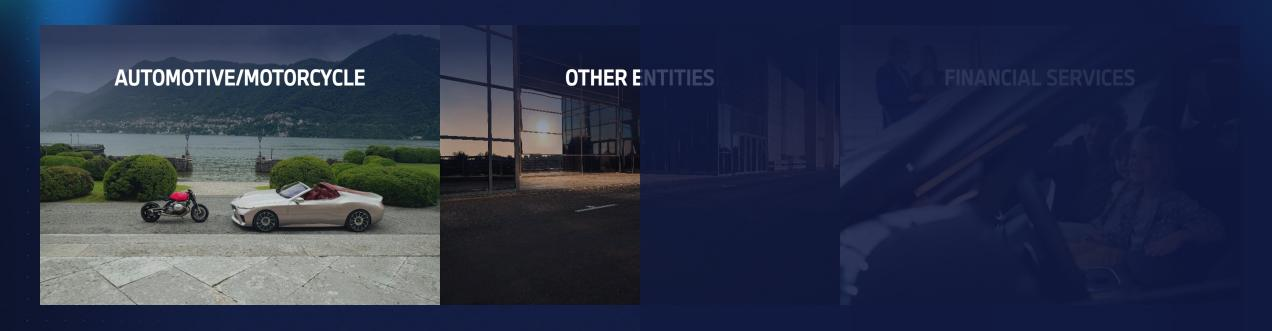


- Debt is raised by treasury companies in Segment Other Entities. This is lent internally to Financial Services entities
- The holding companies in Segment Other Entities receive dividends from their subsidiaries. This is lent internally to financial services entities
- Segment Financial Services also has some direct access to capital markets
- Lower leverage at the Group level has a positive effect on Group EBT and supports the industry-leading single A credit ratings

MATCHED FUNDING ENSURES THAT NO INTRINSIC LIQUIDITY RISKS DERIVE FROM FINANCIAL SERVICES REFINANCING.



BMW GROUP SEGMENT REPORTING. FOCUS ON SEGMENT AUTOMOTIVE AND HOLDING COMPANIES.



- BMW, MINI and Rolls Royce brands
- Includes all sales companies and plants

- Includes Holding Companies
- Includes the Treasury Center in the USA, Netherlands, Singapore and Beijing

- Credit financing and leasing, dealer support, insurance and banking services
- Includes the multi-brand fleet retail business (Alphabet & Alphera)











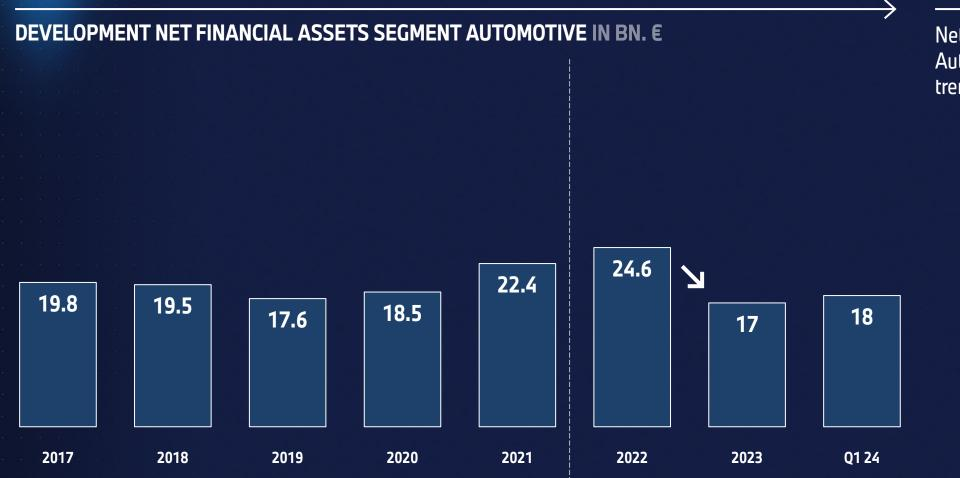
THE NEW COMPREHENSIVE NET FINANCIAL ASSETS AUTOMOTIVE DEFINITION BETTER REFLECTS THE IMPACT OF INTRAGROUP DISTRIBUTION.





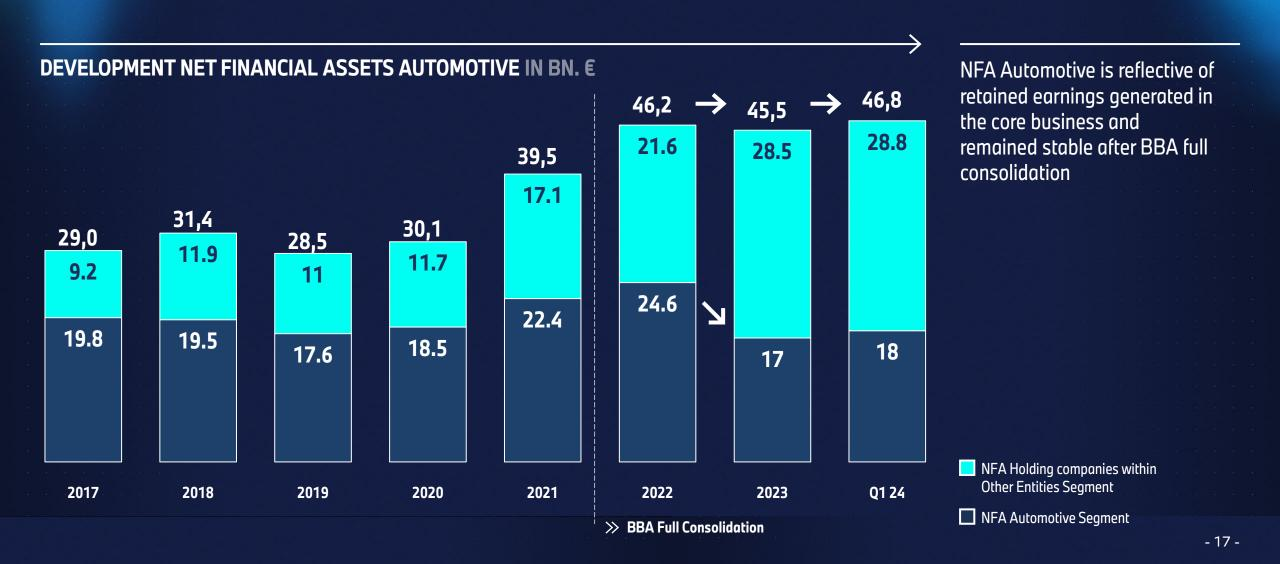


CURRENTLY REPORTED NET FINANCIAL ASSETS ARE LIMITED TO SEGMENT AUTOMOTIVE.



Net Financial Assets Segment Automotive show a downward trend for structural reasons

THE NEW COMPREHENSIVE NET FINANCIAL ASSETS AUTOMOTIVE COMPRISE NFA SEGMENT AUTO & HOLDING COMPANIES WITHIN OTHER ENTITIES SEGMENT.



WITH THE HALF-YEAR REPORT 2024, THE NET FINANCIAL ASSETS FOR THE AUTOMOTIVE BUSINESS ARE REPORTED MORE COMPREHENSIVELY.

Net financial assets - Automotive Segment				
in € million	31.3.2024	31.12.2023	Change	
Cash and cash equivalents	12.421	13.590	- 1.169	
Marketable securities and investment funds	1.628	1.782	-154	
Intragroup net financial assets	6.638	4.406	2.232	
Financial assets	20.687	19.778	909	
Less: external financial liabilities ¹	-2.646	- 2.775	129	
Net financial assets Automotive segment	18.041	17.003	1.038	
¹ Excluding derivative financial instruments				

in € million	31.3.2024	31.12.2023	Change
Cash and cash equivalents	12.517	13.682	- 1.165
Marketable securities and investment funds	1.628	1.782	- 154
Intragroup net financial assets	35.339	32.832	2.507
Financial assets	49.484	48.296	1.188
Less: external financial liabilities ²	- 2.666	- 2.794	128
Net financial assets Automotive	46.818	45.502	1.316

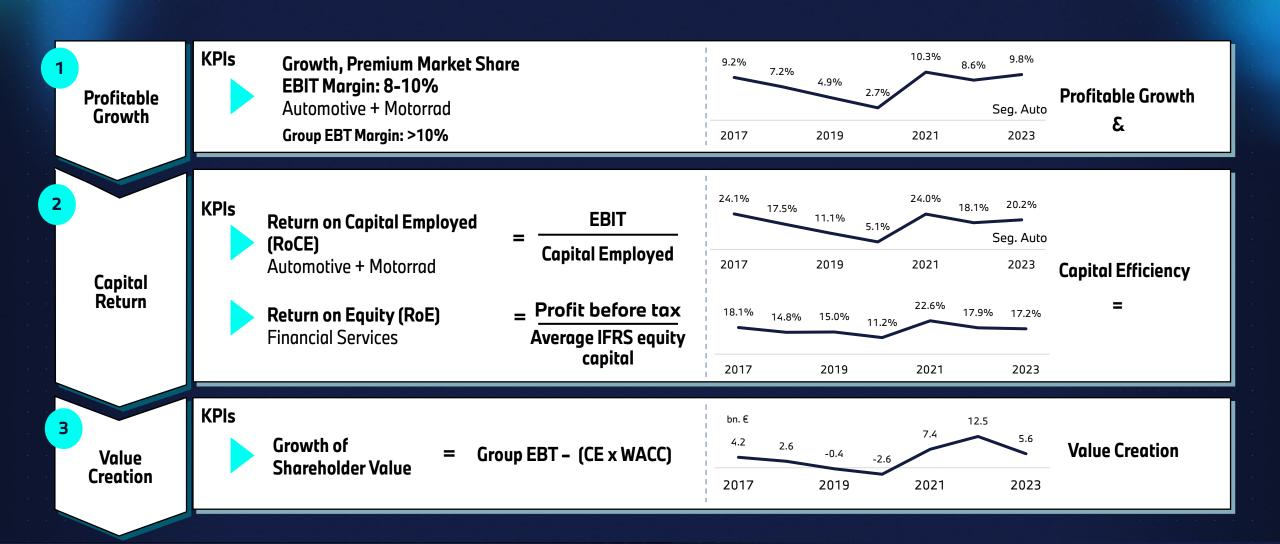
PROPOSED LANGUAGE FOR THE COMBINED MANAGEMENT REPORT

"With the half-year report 2024, the net financial assets for the automotive business are being reported more comprehensively:

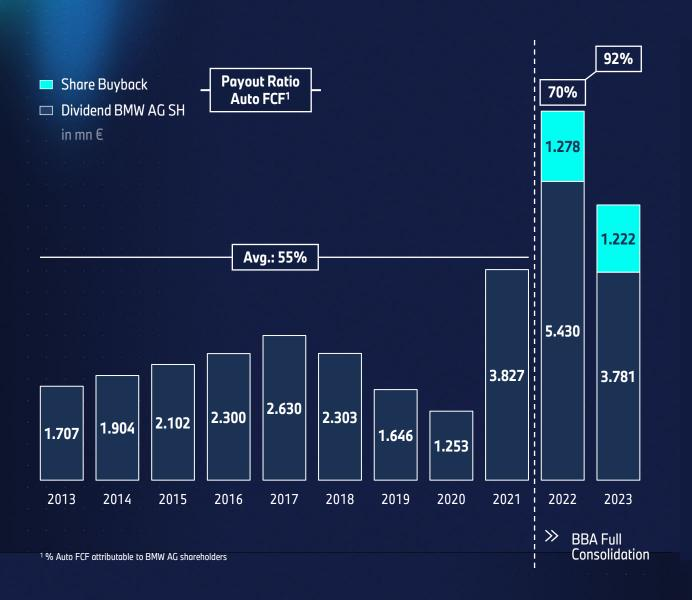
The Net Financial Assets Automotive comprise the net financial assets of the Automotive segment and the holding companies within the Other Entities segment.

The holding companies receive dividends from their subsidiaries in other segments at least once a year. Given the inclusion of the net financial assets in the holding companies, these intra-group distributions are reported in Net Financial Assets Automotive."

OUR INTEGRATED STEERING APPROACH PUTS VALUE CREATION AT THE CENTER OF OUR DECISIONS AND ACTIONS.



WE FOCUS ON RELIABLE DIVIDEND POLICY AND SHARE-HOLDER RETURNS, THAT ARE SUPPORTED BY FREE CASHFLOW GENERATION.





Consistent Dividend Policy

- Reliable and transparent dividend policy
- Target payout ratio at 30-40% of Group net income attributable to BMW AG shareholders
- Consistent development of annual dividend payments



Additional Instruments

 We distribute FCF Auto to investors using additional distribution instruments such as the current share buyback program in a flexible manner

KEY MESSAGES.

Clear focus on value creation that is integral in how we steer the company and make all decisions.

Strong balance sheet ...

... as a solid foundation for all our business activities – strategically and operationally.

... allows us to balance the interests of all stakeholders consistently and reliably over a period of time. ... provides the confidence to distribute Auto FCF utilizing 30-40% dividend payout ratio and share buybacks.

CONSUMPTION AND EMISSION DATA.

BMW i5 eDrive40.

Energy consumption in kWh/100km WLTP (combined): 16.3

CO₂-emissions in g/km: 0

CO₂-Class: A

BMW 530e xDrive Limousine.

Energy consumption in kWh/100km WLTP (combined): 15.4 – 14.1

CO₂-emissions in g/km: 49 - 46

BMW i5 M60 xDrive.

Energy consumption in kWh/100km WLTP (combined): 20.5

CO2-emissions in g/km: 0

CO₂-Class: A